# Graduate Next Destination Report

Class of 2021



# **Graduate Education at Lehigh**

Lehigh offers a wide array of both masters and doctoral programs that are housed in all five of Lehigh's colleges—College of Arts and Sciences, College of Business, College of Education, College of Health and P.C. Rossin College of Engineering and Applied Science. Our graduate programs are nationally recognized, research-based, and prepare the next generation of scholars and professionals as experts and impactful leaders in a wide range of fields. Our research institutes, centers and clinics foster abundant cross-disciplinary research and professional development opportunities for graduate students.

Lehigh is committed to preparing our graduate students for successful careers in a variety of fields. We offer professional development events and resources throughout campus. The Center for Career & Professional Development hosts a multitude of events to connect graduate students with the resources they need to land in their dream careers.

The Graduate Life Office strives to enhance the academic, personal and professional development of Lehigh graduate students through providing a range of programs, activities, events and workshops, while also creating a community of graduate students.

 1,800+ graduate students

80+
graduate programs

30K+ graduate alumni

13

online programs

227

the year Lehigh awarded its first graduate degree

1893

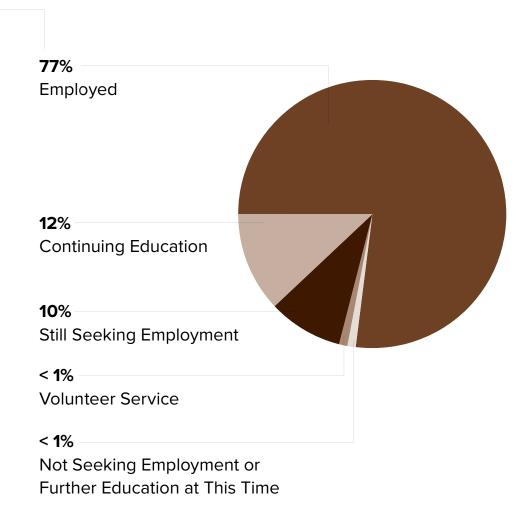
the year Lehigh awarded its first PhD degree

# **Graduate Outcomes Summary: Class of 2021**

Of the total graduate degree recipients, verifiable data was obtained for 79%. Outcome data were collected through December 31, 2021, and include students who received graduate degrees between July 1, 2020, and June 30, 2021.\*



of the Class of 2021 are employed, continuing education, or pursuing military or volunteer service.





\$82K

average starting salary



627

total number of graduates

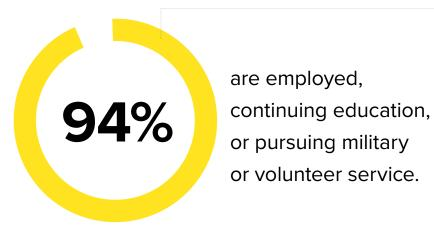
90 doctoral graduates

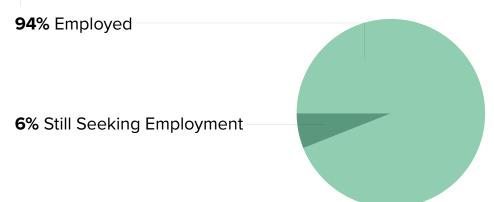
**537** masters graduates

\*The same applies to the college-level outcomes on the following pages.

# **College of Arts and Sciences**

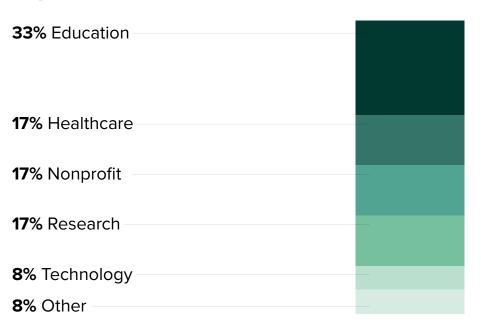
# **Doctoral Outcomes**







#### **Top Industries**



#### **Top Employers**

Lehigh University

California Institute of Technology

University of Delaware

Cabrini University

University of Virginia

Sanofi



\$66K

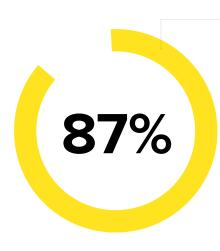
average starting salary

Scan the QR code below or visit cas. lehigh.edu/content/ graduate-programs to learn more about doctoral programs at the College of Arts and Sciences.

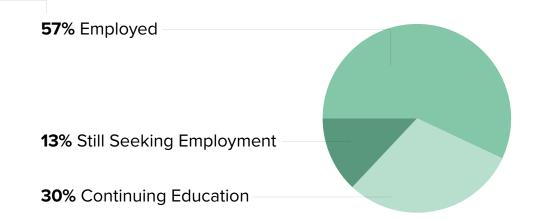


# College of Arts and Sciences

# **Masters Outcomes**



are employed, continuing education, or pursuing military or volunteer service.



# \$

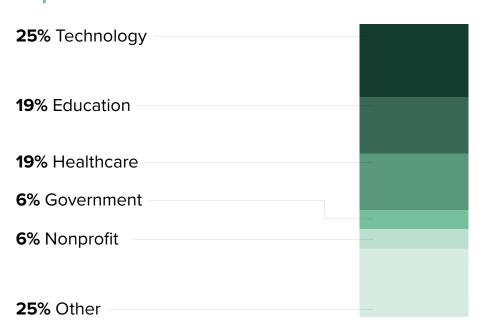
\$64K

average starting salary

Scan the QR code below or visit cas.lehigh.edu/ content/graduateprograms to learn more about graduate programs at the

College of Arts and Sciences.

#### **Top Industries**



#### **Top Employers**

Aqua

Bose

St. Luke's University Health Network

Janssen

Los Alamos National Laboratory

STEM Healthcare

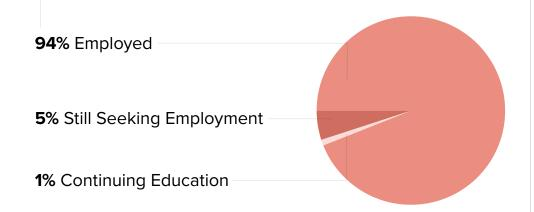


# **College of Business**

# **Masters Outcomes**



are employed, continuing education, or pursuing military or volunteer service.



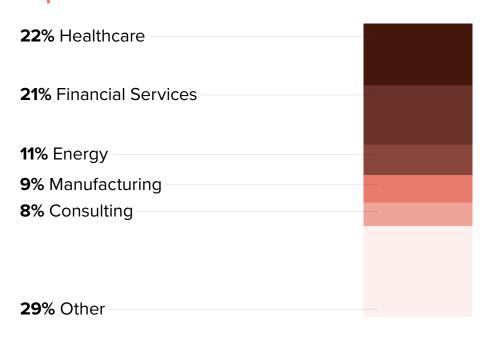
# **S**

\$105K

average starting salary

Scan the QR code below or visit business.lehigh.edu/graduate to learn more about graduate programs at the College of Business.

# **Top Industries**



#### **Top Employers**

Deloitte

Lutron

Air Products and Chemicals

Sanofi

Ernst & Young

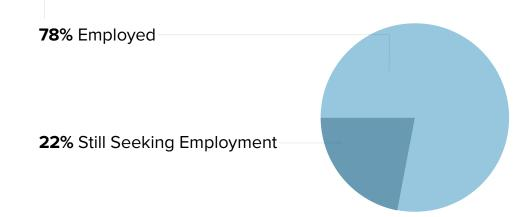
**KPMG** 



# **College of Education**

# **Doctoral Outcomes**





# Top Industries 50% Education Lehigh University U.S. Department of Veterans Affairs lowa State University Kutztown University North Penn School District Nemours



\$67K

average starting salary

Scan the QR code below or visit

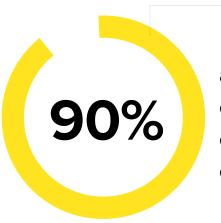
ed.lehigh.edu/ academics/degrees/ doctoral-degrees

to learn more about doctoral programs at the College of Education.



# **College of Education**

# **Masters Outcomes**



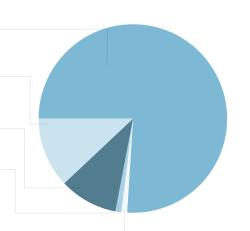
are employed, continuing education, or pursuing military or volunteer service. **76%** Employed

**10%** Still Seeking Employment

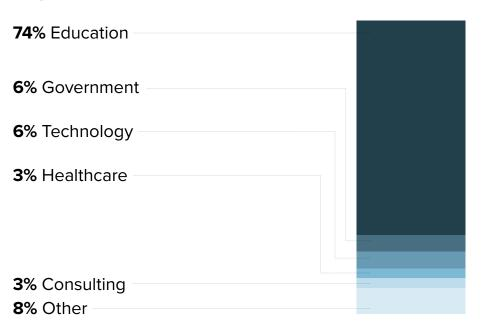
**12%** Continuing Education

1% Volunteer Service

**1%** Not Seeking Employment or Further Education



#### **Top Industries**



#### **Top Employers**

Lehigh University

Bethlehem Area School District

East Penn School District

Palisades School District

**ACS International Schools** 

International Baccalaureate



\$51K

average starting salary

Scan the QR code below or visit

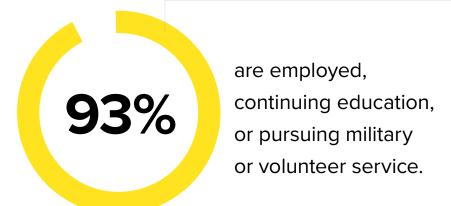
ed.lehigh.edu/ academics/degrees/ masters-degrees

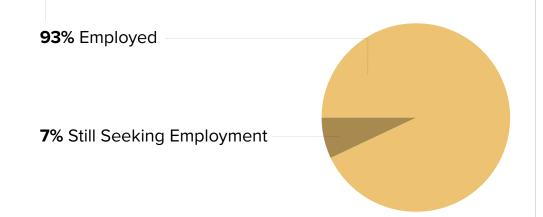
to learn more about graduate programs at the College of Education.



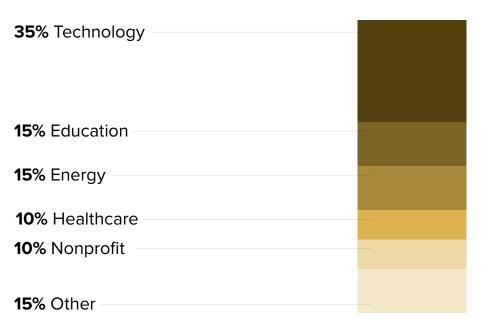
# P.C. Rossin College of Engineering and Applied Science

# **Doctoral Outcomes**





#### **Top Industries**



#### **Top Employers**

Lehigh University

Amobee

Facebook

Johns Hopkins

Goldman Sachs

Oracle



\$98K

average starting salary

Scan the QR code below or visit

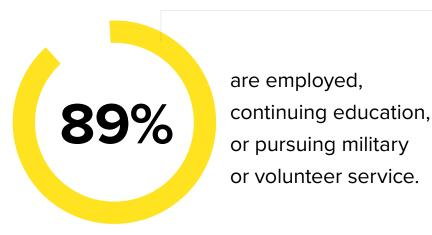
engineering.lehigh.
edu/academics/
graduate/phd to

learn more about doctoral programs at P.C. Rossin College of Engineering and Applied Science.



# P.C. Rossin College of Engineering and Applied Science

### **Masters Outcomes**



68% Employed **11%** Still Seeking Employment **20%** Continuing Education < 1% Volunteer Service

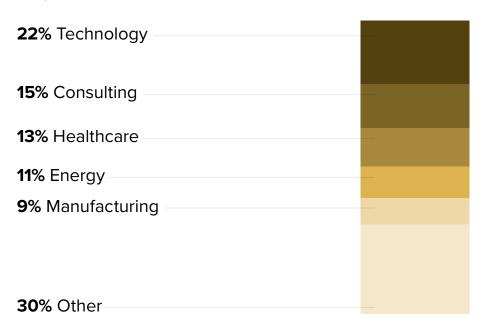


Scan the QR code below, or visit

engineering.lehigh. edu/academics/ graduate/masters

to learn more about graduate programs at P.C. Rossin College of Engineering and Applied Science.

#### **Top Industries**



#### **Top Employers**

or Further Education

3M

Lutron

Alfred Benesch & Company

< 1% Not Seeking Employment

Lockheed Martin

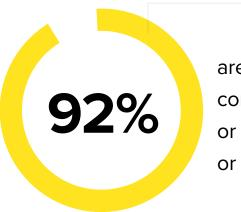
Naval Nuclear Laboratory

Boeing



# **Intercollegiate Programs**

# **Masters in Financial Engineering**



are employed, continuing education, or pursuing military or volunteer service.

**75%** Employed —

17% Still Seeking Employment

**8**% Continuing Education



**\$** 

\$80K


average starting salary

Visit business.lehigh.
edu/academics/
graduate/mastersprograms/msfinancial-engineering
to learn more
about Financial
Engineeering at

Lehigh University.

Visit lehigh.
edu/academics/
interdisciplinarystudies to learn
more about the
other intercollegiate
interdisciplinary
graduate programs
offered at
Lehigh University.

#### **Top Industries**



#### **Top Employers**

KKR

Mortgage Industry Advisory Corporation (MIAC)

**DH Fund Management** 

**GEICO** 

Hamilton Lane

Financial Industry Regulatory Authority (FINRA)

# Pursuing Further Education at the Following Universities:

Case Western Reserve University

School of Medicine

**Cornell University** 

**Duquesne University** 

Keio University

Lehigh University

Northeastern University

**Temple University** 

Texas A&M

The Pennsylvania State University

Tsinghua University

**Tufts University** 

University of California, Santa Barbara

University of Iowa

University of Memphis

University of Miami

Rosenstiel School of Marine and

Atmospheric Science

University of Nebraska-Lincoln

University of Pennsylvania

University of Richmond

School of Law

University of Washington

Vanderbilt University

Wake Forest University

**Zhejiang University** 

For any questions related to graduate next destination data collection and reporting, please contact:

Office of Institutional Research and Strategic Analytics

27 Memorial Dr. W. 308 Alumni Memorial Bldg. Bethlehem, PA 18015

610-758-5890

oir@lehigh.edu

oirsa.lehigh.edu