# Lehigh University First Destination Report

Class of 2023



# The Center for Career & Professional Development

The mission of Lehigh's Center for Career & Professional Development (CCPD) is to provide career education and connections that support student success. We fulfill this mission with a focus on students and their unique needs. Utilizing a blended learning approach, we deliver career education through career coaching, learning labs, workshops, classroom presentations, online tools and high-impact experiential learning opportunities to enhance student development.

Our team is aligned with the undergraduate colleges to deliver customized career education and connections. We develop opportunities for students to connect with industry partners and alumni through mentoring, internships, on-campus and virtual interviews, career expos and more.

#### **Career Learning Cycle**

CCPD uses a four-year learning cycle that helps students take charge of their career development. Our career learning cycle is a simple way to help students think about and plan their futures.



#### **EXPLORE**

Ask big questions, and explore and participate in activities that will help you develop an understanding of how your strengths, skills, interests and values relate to your choice of a major and career.



#### **DEVELOP SKILLS**

Build effective skills and your personal brand, and develop the tools and strategies needed to secure an internship and full-time position.



#### **GAIN EXPERIENCE**

Expand your skills and try experiential opportunities such as internships, capstone projects, research, international experiences, entrepreneurial experiences and community service.



#### **BUILD CONNECTIONS AND NETWORK**

Make connections, seek information and advice about career paths, network and work with the CCPD team to develop a strategy.

#### **EXPERIENTIAL LEARNING**

of our graduates completed one or more internships or an experiential learning opportunity

#### **BREAKDOWN BY COLLEGE:**

82%

College of Arts and Sciences

92%

College of Business

99%

P.C. Rossin College of Engineering and Applied Science

#### **CAREER PREPARATION**

97%

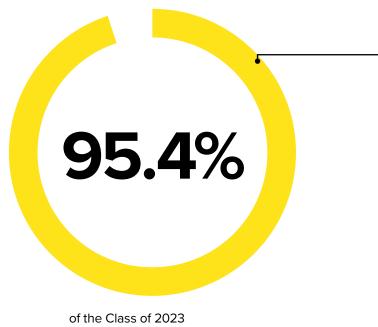
of graduates reported that their experiences at Lehigh helped develop the skills to be successful in their careers

#### **CAREER SATISFACTION**

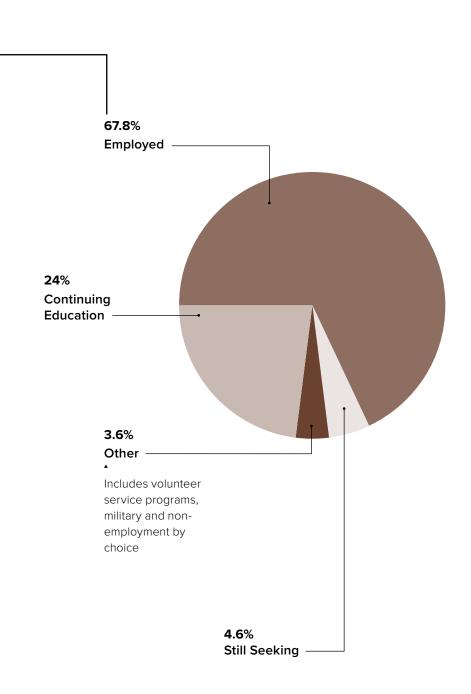
90%

of graduates agree that their plans after graduation reflect their current career goals

# **Undergraduate Outcomes Summary**



of the Class of 2023 were employed, continuing education or pursuing military or volunteer service within six months of graduation



STARTING SALARY

**\$76K**average starting salary

**LEHIGH NETWORK** 

**85K** 

graduates in the Lehigh alumni network

**EMPLOYERS** 

509

employers hired Lehigh graduates

**KNOWLEDGE RATE** 

93.8%

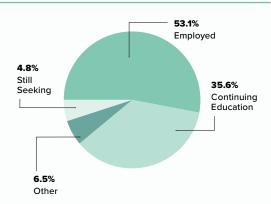
of the Class of 2023's outcomes are represented in this report

## College of **Arts and Sciences**

#### **Undergraduate Outcomes**



were employed, continuing education or pursuing military or volunteer service within six months of graduation

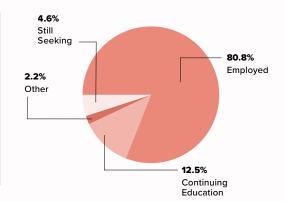


# College of Business

#### **Undergraduate Outcomes**



were employed, education or pursuing military or volunteer service within six months of graduation

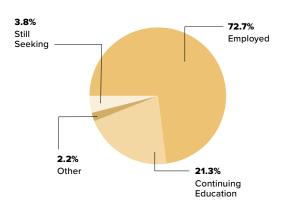


# P.C. Rossin College of **Engineering and Applied Science**

#### **Undergraduate Outcomes**



were employed, continuing education or pursuing military or volunteer service within six months of graduation



#### **Top Employers**

Bain & Company

PwC

Harper's Bazaar

Lutron Electronics

Citi

ΕY

National Cancer Institute

National Institutes of Health

Sanofi SEI

Special Olympics

\* A FAIR360 Top Company for Diversity

St. Luke's University Health Network

Tribune Publishing

United Nations

Vanguard

#### **Top Employers**

\* A FAIR360 Top Company for Diversity

International Group (SIG)

Accenture

Air Products

Amazon

Bank of America

**BNY Mellon** Citi

ΕY Goldman Sachs

Deloitte

J.P. Morgan

KPMG \* Microsoft

Walmart

Susquehanna

Prudential

PwC

Wells Fargo

#### **Top Employers**

IBM Air Products

Amazon

BD

Epic

General Dynamics Electric Boat

J.P. Morgan

**Keysight Technologies** 

KPMG \*

Lockheed Martin

PPL PwC Raytheon, an RTX Business Vanguard

\* A FAIR360 Top Company for Diversity

Walmart WSP

#### Average Starting Salary: \$60,777

#### BY FIELD OF STUDY:

Arts \$65.667

Humanities

\$74,000

Math & Natural Sciences \$52,709

Social Sciences

\$71,321

\$59,825

Interdisciplinary Programs

**INTERCOLLEGIATE** INTERDISCIPLINARY **PROGRAM:** 

Integrated Degree in Engineering, Arts & Sciences (IDEAS) \$83,118

### **Top Industries**

Healthcare 12%

Management Consulting

8%

Financial Services 8%

> Research 6%

Education 5%

> Media 4%

Government 4%

# Average Starting Salary: \$82.342

#### BY FIELD OF STUDY:

Accounting \$78.215

\$67,810 **Business Information** 

**Business Analytics** 

Systems \$83,556

Economics \$77,000

Finance \$83,370

Management \$72,410

Marketing \$59,265

Supply Chain Management \$61,549

INTERCOLLEGIATE

**INTERDISCIPLINARY PROGRAMS:** 

Computer Science & Business (CSB) \$101,871

Integrated Business & Engineering (IBE) \$89,176

# **Top Industries**

**Financial Services** 24%

Management Consulting 22%

> Accounting 8%

Information Technology & Services 5%

Marketing & Advertising 4%

> Insurance 3%

Real Estate 3%

#### Average Starting Salary: \$83.823

#### BY FIELD OF STUDY:

Bioengineering

\$65,399 Chemical Engineering

\$81,051

\$78,182

Civil Engineering \$72,981 Computer Engineering

\$99,896 Computer Science

\$89,272 **Electrical Engineering** 

**Environmental Engineering** \$68,333

Industrial & Systems Engineering \$78,792

Materials Science & Engineering \$80,000

Mechanical Engineering \$76,059

#### INTERCOLLEGIATE INTERDISCIPLINARY PROGRAMS:

Computer Science & Business (CSB) \$101,871

Integrated Business & Engineering (IBE) \$89,176

Integrated Degree in Engineering, Arts & Sciences (IDEAS) \$83,118

#### **Top Industries**

**Financial Services** 

9%

Management Consulting 8%

Defense & Space

8%

Software Development **7**%

Construction

Information Technology & Services

6%

Civil Engineering

6%

# College of Health

#### **Undergraduate Outcomes**

In spring of 2023, the College of Health (COH) graduated its first students—learn more about these students and their future plans at **go.lehigh.edu/cohgrads**, or by scanning the code below.



Scan the code to read about COH's inaugural graduating class

#### **Career Examples**

Examples of career possibilities with a degree from COH include biostatistician, epidemiologist, community health educator, hospital administrator, clinical trials scientist, healthcare consultant, policy analyst and pre-med track.

#### **Industry Examples**

Industries in which a COH graduate may find work include consulting, government, healthcare, insurance, nongovernmental organization, pharmaceutical and research.

#### **Undergraduate Programs**

Community & Global Health
Population Health

Health, Medicine & Society



# **Graduate School Matriculation: Partial Listing**



#### Health

Harvard School of Dental Medicine

Lewis Katz School of Medicine at Temple University

Sidney Kimmel Medical College at Thomas Jefferson University

The University of Pennsylvania School of Dental Medicine

Wayne State University
School of Medicine M.D./Ph.D. Program



#### Law

American University Washington College of Law

Cardozo School of Law at Yeshiva University

Columbia Law School

New York Law School

University of Virginia School of Law



#### **Graduate Programs**

Clemson University

Johns Hopkins Carey Business School

Massachusetts Institute of Technology

**Pratt Institute** 

Rice University

Tulane University School
of Public Health and Tropical Medicine

University of California San Diego

The University of North Carolina at Chapel Hill

Vanderbilt University

Wake Forest University

Of the 1,208 bachelor's degree recipients, verifiable data was obtained for 93.8% of the graduates.

Outcome data for the Class of 2023 includes students who received bachelor's degrees between July 1, 2022, and June 30, 2023.

In accordance with NACE standards, June 30, 2023, is the recognized graduation date.